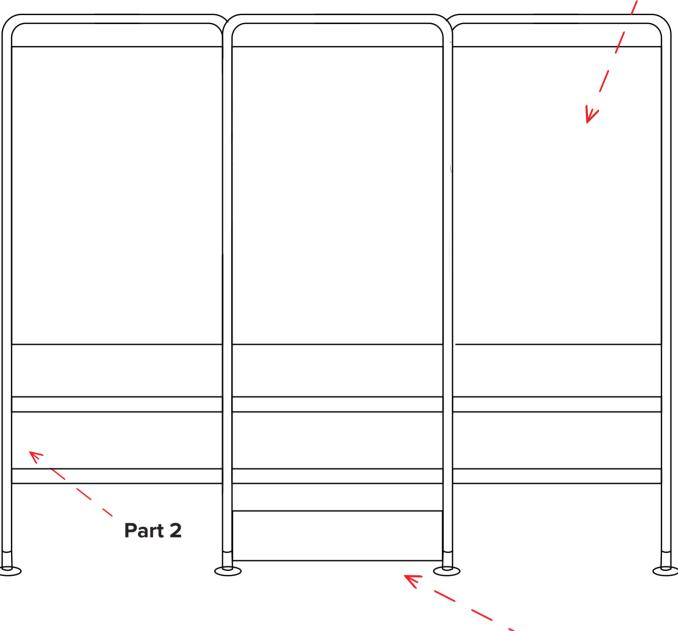
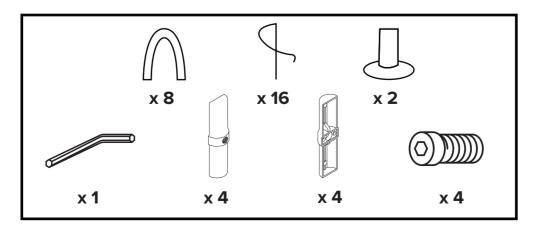
CON-STD-03

2 x side panels part code: ES-CS-001-SDP Assembly Guide



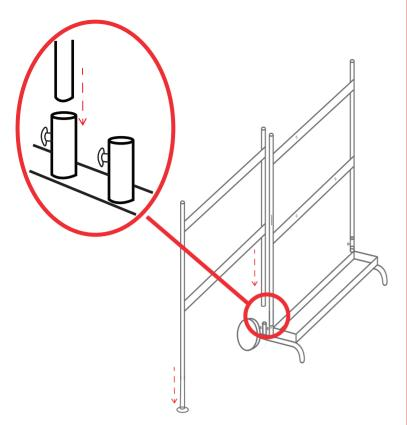
Part 1



CheckFire.

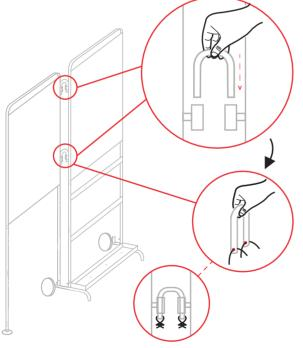
Part 3

Assemble Lower Section



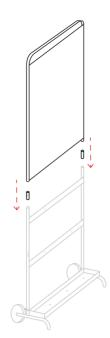
- 1. Place Part 2 onto Part 1. and tighten.
- 2. Place the other leg of **Part 2** into one of the feet provided.

Secure Sections



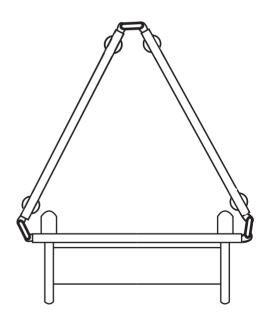
- 4. Once all parts are in position, slot in one of the hooks into the hoops which are attached to each panel.
- 5. Once the hook has been positioned into place, insert the securing wire through the holes on the hooks and twist to secure.

Assemble Upper Section



3. Place Part 3 onto Part 2. and tighten.

Assemble Upper Section



6. Rotate both sides around so that they meet and hook together as per the 'Secure Sections' instructions.