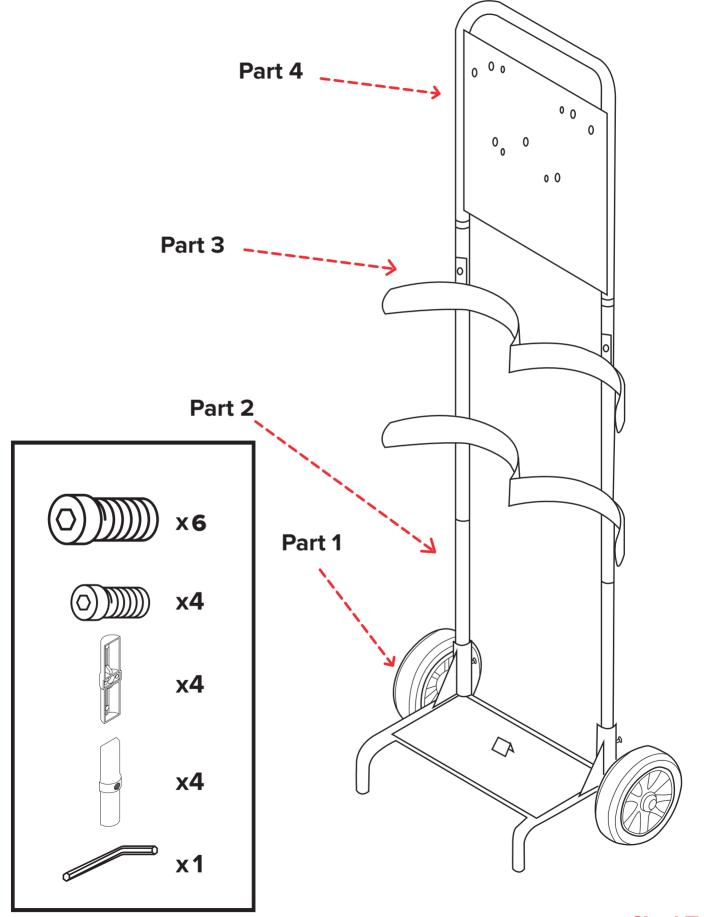
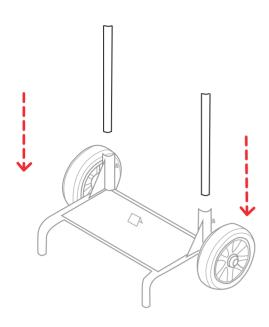
CON-STD-02

Assembly Guide

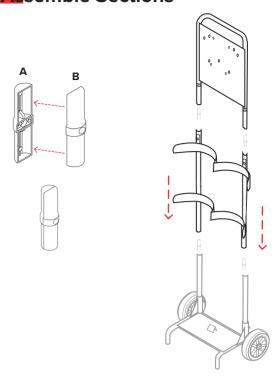


Assemble Lower Section



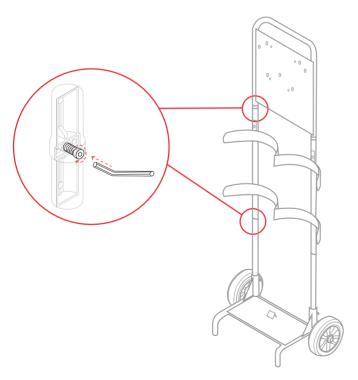
- 1. Slot the legs of Part 2 into the short pipes of Part 1.
- 2. Once in position, tighten the screws provided.

Assemble Sections



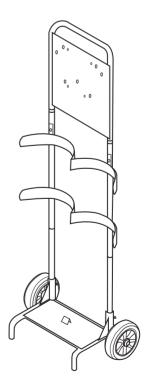
- 3. Take **Part A** and **Part B** and together, place them into each side of **Part 2**.
- 4. Repeat this when adding Part 4.

Secure Sections



 Once all parts are in position, tighten all expanders (A+B) with an allen key to secure the complete frame.

Ancillary Placement



6. Pre-drilled holes in plate for fire alarm installation. Bottom plate for the positioning of a fire bucket.